# DATA SHEET

# COLOR REVERSAL FILMS

AF3-036E

# FUJICHROME PROVIA 100F Professional [RDPIII]

# 1. FEATURES AND USES

EUJIFILM

FUJICHROME PROVIA 100F Professional [RDP **II**] is an ultra-high-quality, daylight-type ISO 100-color reversal film. With the finest grain (an RMS granularity value of 8) among ISO 100 color reversal films and an extremely high sharpness, it captures details with unprecedented clarity, while providing rich gradation, vivid and faithful color reproduction, and well-controlled gradation balance. These characteristics make it an ideal choice for a wide range of subject matter, from product and outdoor photography to fashion work and portraiture.

Features	Results
Super-fine Grain	<ul> <li>Finely detailed image forma- tion for large-size enlarge- ments and other work requir- ing high-magnification as a result of the finest grain among ISO 100 color rever- sal film.</li> </ul>
<ul> <li>Vivid and Faithful Color Reproduction</li> </ul>	• Extremely satisfying color depiction, providing the most brilliant primaries without sacrificing the delicate pastels, for wide-ranging application.
Rich Tone Reproduction	• Smooth gradation reproduc- tion with superb depth, thanks to bias-free, brilliant highlights and excellent highlight-to-shadow grada- tion linearity.
<ul> <li>Improved Reciprocity Characteristics</li> </ul>	• Increased resistance to loss in film speed and color bal- ance during long exposures, as well as consistently accu- rate multiple-exposure per- formance.
<ul> <li>Excellent Push-/ Pull-processing</li> </ul>	<ul> <li>Outstanding tolerance to exposure and density compensation during processing, within –1/2 stop to +2 stops, resulting in minimal variations color balance and gradation.</li> </ul>
• E-6/CR-56*/C6R** Processing	<ul> <li>As with other FUJICHROME film, worldwide processing available using E-6/CR-56/ C6R chemicals.</li> </ul>

\* CR-56 is Fujifilm processing system equivalent to E-6 processing.

\*\* C6R is Fuji/ Hunt processing system equivalent to E-6 processing.

# 2. SPEEDS

Light Source	Speed	Filter
Daylight	ISO 100/21°	None
Tungsten Lamps (3200K)	ISO 32/16°*	No.80A** (LBB-12***)

\* Indicates the effective speed resulting from designated filter use.

\*\* Wratten Filter

\*\*\* Fuji Light Balancing Filter (not available in certain markets.)

 Speed and color compensating filter values are included in each of the sheet film boxes. Use these values in exposure determination.

# 3. FILM SIZES, EMULSION NUMBER, BASE MATERIAL AND THICKNESS

	Sizes	Emulsion Number
	135 36-exp.	
	36-exp. (5-roll and 20-roll packs)	
Rolls*	35mm × 30.5m (100ft)	
nons	120 12-exp.	
	12-exp. (5-roll packs)	
	220 24-exp. (5-roll packs)	
	4 × 5 in (10.2 × 12.7 cm)	#001 -
	10 sheets and 50 sheets	
Sheets*	8 imes10 in (20.3 $ imes$ 25.4 cm)	
	10 sheets and 50 sheets	
	11 × 14 in (27.9 × 35.6 cm)	
	10 sheets	
	QuickLoad 4 $\times$ 5 in20 sheets	

\* Some sizes are not available in certain markets. Base Material ....... Cellulose Triacetate Base Thickness ..... Rolls 135 :  $127\mu$ m 120 :  $104\mu$ m 220 :  $104\mu$ m 220 :  $104\mu$ m Sheets :  $205\mu$ m

# 4. EXPOSURE GUIDE AND EXPOSURE UNDER VARIOUS LIGHT CONDITIONS

Use a meter for exposure determination. If a meter is not available refer to the following table.

Light Conditions	Seashore or Snow Scenes Under Bright Sun	Bright Sunlight	Hazy Sunlight	Cloudy Bright	Cloudy Day or Open Shade
Lens Aperture	f/ 16	f/ 11	f/ 8	f/ 5.6	f/ 4

(Exposure Time 1/250th Sec.)

# NOTES

- The foregoing settings are for 2 hours after sunrise and 2 hours before sunset.
- Provide lens opening 1/2 stop smaller during the summer and 1/2 stop larger during the winter.
- Excessively bright (or dark) or backlit subjects may require plus or minus 1 stop lens opening adjustments.

#### **Daylight**

Under daylight conditions, color balancing filters are not necessary, but the following exposure conditions may require the indicated filters.

Subject Conditions	Filter	Exposure Correction
Fair weather open shade and shaded landscapes.		
Bright distant scenes, snow land- scapes, seaside scenes, aerial scenes and open landscapes.	UV Filter No.2C* (SC-39 or SC-40)**	None
Close-ups of plants and subjects hav- ing bright colors.		

Excessively high or low subject color temperatures may require the following filter

additions and exposure corrections.

Subject Conditions	Filter	Exposure Correction
High Color Temperature : Cloudy weather landscapes or por- traits under clear weather open shade.	No.81A* (LBA-2)***	+1/3 stop****
Low Color Temperature : Morning and evening twilight scenes and portraits.	No.82A* or No.82C* (LBB-2 or LBB-4)***	+ 1/3 to +2/3

\* Wratten Filters

\*\* Fuji Sharp-cut Filter

\*\*\* Fuji Light Balancing Filter (not available in certain markets.) \*\*\*\* "+"= Lens opening

#### **Electronic Flash**

- Electronic flash produces light similar to daylight, so filters are not needed. However, the possibility of undesirable effects on color balance, due to various factors (differences in equipment, amount of use, etc.) should be taken into consideration and test exposure made.
- The use of a flash meter is advisable, but the following formula can also be used to obtain satisfactory lens opening.

Lens Aperture (f-number) = ISO 100 Electronic Flash Guide Number Electronic Flash-to-Subject Distance (meters or feet)

 Set the film speed at ISO 100. Since the amount of light reflected onto the subject from surrounding surfaces will differ with the conditions, refer to flash unit instructions.

#### Daylight Photoflood / Photo-Reflector Lamps

Daylight-type photoflood or photo-reflector lamp

output tends to be lower than that indicated by an exposure meter, so it is advisable to compensate for this by increasing exposure time or the lens opening. Whenever possible, test exposures are recommended.

 Other factors requiring consideration when determining the exposure time, are lamp configuration, use duration and line voltage, as they may affect lamp output and color balance.

#### Fluorescent Lamps

- The use of the following combinations of color compensating filters is advisable when photographing under fluorescent lighting.
- For exacting work, however, test exposures are recommended because lamp make and age may affect light output and color balance.

Fluorescent Lamp Type	White (W)	Daylight (D)	Cool White (CW)	Warm White (WW)
Color Compen- sating Filters*	25M+20B	30R+10M	35M	No.80B +15M+10R
Exposure Corrections**	+1 stop	+1 stop	+1 stop	+2 1/3 stops

(Exposure Time : 1/4 second)

\* Wratten Color Compensating Filters (or Fuji CC Filters) recommended.

 \* Exposure correction values include filter exposure factors. These values are added to unfiltered exposure meter readings.
 "+" followed by number = required increase in lens opening.

#### NOTES

- Use 1/30 or slower shutter speeds.
- For shutter speeds longer than 128 seconds, exposure adjustments will be necessary to compensate for reciprocity failure.

#### **Tungsten Lamps**

- A Wratten Filter No.80A (or Fuji Light Balancing Filter LBB-12) is recommended along with a 1 <sup>2</sup>/<sub>3</sub> lens stop increase, when using 3200K tungsten lighting.
- If household tungsten lighting (room lamps, etc.) constitutes the main source of illumination, in addition to the above filter a Wratten filter No.82A (or Fuji Light Balancing Filter LBB-2) is required, plus an aperture increase of 1/3 stop (total 2 stops).

#### **Mixed Light Lamps**

Under mixed light conditions, derive the basic filter configuration to suit the main light source. In the case of cameras with TTL metering, there is no need for additional exposure compensation for any CC filter(s) used.

# 5. LONG AND MULTIPLE EXPOSURE COMPENSATION

No exposure correction or color balance compensation is required for exposures within a 1/4000 to 128 seconds shutter speed range. However, for exposures of 128 seconds or longer, reciprocity-failure related color balance and exposure compensations are required.

Exposure time	1/ 4000 - 128 sec.	4 min.	8 min.	
Color Compen- sating Filter	None	2.5G	Not Recom-	
Exposure Corrections*	NOTE	+1/3 stop	mended	

 \* Exposure correction values include filter exposure factors. These values are added to unfiltered exposure meter readings.
 "+" followed by number = required increase in lens opening.

#### **Multiple Exposures**

No exposure correction or color balance compensation is required for up to eight consecutive multiple exposures using an electronic flash.

# 6. EXPOSURE PRECAUTIONS

With artificial light, such as electronic flash, photoflood, fluorescent, tungsten, mercury vapor, etc., the lamp output and color temperature may be affected by such factors as make, age of equipment and line voltage. Reflectors and diffusers can also influence light intensity and color temperature.

# 7. FILM HANDLING

- Expose film before the expiration date indicated on the film package and process promptly after exposure.
- When loading and unloading roll film, avoid direct sunlight. If there is no shade, turning one's back toward the sun will shade the film.
- Handle sheet film in total darkness and do not touch emulsion surfaces. (The use of a safelight will cause fogging.)
- X-ray equipment, used to inspect carry-on baggage at airport terminals can cause film fogging, so both exposed and unexposed films should be removed for manual inspection.
- Film fogging may occur near X-ray equipment in hospitals, factories, laboratories and other locations. Always keep film away from possible sources of radiation.

#### 8. FILM STORAGE

#### **Unprocessed Film**

 Storing exposed or unexposed film under high temperature and humidity conditions will cause adverse speed, color balance and physical property changes. Store film under the following conditions.

 ○ Short-to-medium term Storage: Below 15°C (59°F) ...... (Refrigerator)
 ○ Long-term Storage: Below 0°C (32°F) ...... (Freezer)

- Building material, finishes used on newly manufactured furniture, paints and bonding agents may produce gases which affect photographic film. Do not store film, lightproof boxes of film, loaded cameras or film holders under these conditions.
- Before use, allow films to stand at room temperature: over 3 hours for refrigerated film, and over 6 hours for frozen film. Long rolls such as 100 feet (30.5m) will require additional time. Opening the package/box while film is cold may cause harmful condensation.

#### **Processed Film**

- Exposure to light, high temperature and humidity can cause color changes in processed films. Therefore, place such films in mounts or sleeves and store in dark, dry, cool and well ventilated locations under the following conditions.
  - Medium-term Storage:
     Below 25°C (77°F) at 30 to 60% RH
     Long-term Storage:
     Below 10°C (50°F) at 30 to 50% RH

#### NOTE

As with all color dyes, those used in this film will discolor or fade with time.

## 9. PROCESSING

This film is designed for processing in Kodak Process E-6, Fujifilm Process CR-56, or Fuji Hunt Process C6R, etc.

#### **10. VIEWING LIGHT SOURCES**

Use a standard viewer. Visual responses will differ with light source quality and brightness. Therefore, employ a viewer which meets the ISO/ANSI standard.

The ISO standard (ISO/DP3664-2) specifies an illuminated viewer surface with a color temperature derived from a CIE illuminant D<sub>50</sub> (D:Daylight) with a reciprocal color temperature of 5000K, an average brightness of 1400cd/m<sup>2</sup>}300cd/m<sup>2</sup>, a brightness uniformity of more than 75%, a light diffusion level of more than 90% and an average color rendition assessment value of more than Ra90. Transparency viewers should meet these standards.

# 11. PRINTS AND DUPLICATES

Processed transparencies can be made into prints on FUJICHROME papers or FUJICOLOR INTERNEGATIVE FILM IT-N, thus greatly increasing RDP III's versatility. High-quality duplicates can be made on FUJICHROME DUPLICATING FILM CDU TYPE II (CDU II).

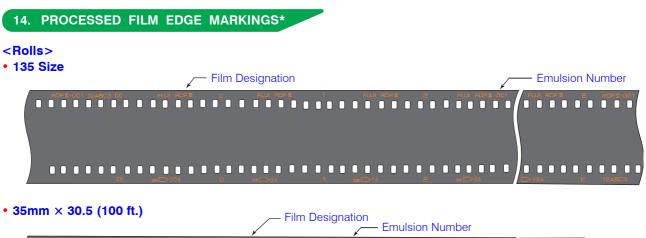
# 12. RETOUCHING

Changes in density and color balance can be made by using readily available retouching dyes and bleaching chemicals.

#### 13. SHEET FILM CODE NOTCHING

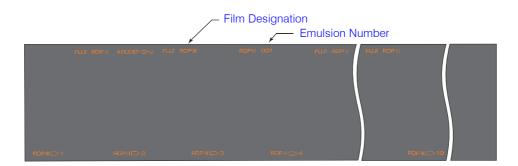
A notch identifying this emulsion type is located in the upper right-hand corner when the emulsion surface is facing toward you. The same notch is provided for QuickLoad type films.



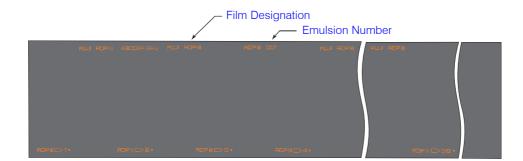




• 120 Size




• 220 Size




#### < Sheets >

Standard Sheet Film



#### QuickLoad



The emulsion is on the opposite side.
 (Base side facing you)

# **15. FILM STRUCTURE**

	Before Processing	After Processing	
Protective Layer			
Blue Sensitive Layer containing Yellow Coupler Yellow Filter Layer*	φ         φ		Yellow Positive Image
Interlayer Green Sensitive Layer containing Magenta Coupler Interlayer	$\begin{array}{c} & & & & & & & & & & & & & & & & & & &$		Magenta Positive Image
Red Sensitive Layer containing Cyan Coupler Interlayer	0 0 0 0 0 0 0 0 0 0 0 0 0 0 0 0 0 0 0		Cyan Positive Image
Antihalation Layer* ————————————————————————————————————			<ul> <li>△ : Silver Halide</li> <li>○ : Coupler</li> <li>● : Processing-induced Dye</li> </ul>
Backing Layer**			)

\* These layers become colorless and transparent after processing.

\*\* The backing layer is colorless and transparent both before and after processing, but it is not provided with 135 size film.

# 16. DIFFUSE RMS GRANULARITY VALUE

Micro-densitometer Measurement Aperture: 48  $\mu$ m in diameter. Sample Density: 1.0 above minimum density.

#### 17. RESOLVING POWER

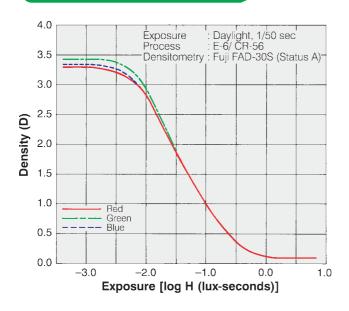
Chart Contrast Chart Contrast

20. MTF CURVE

#### 1.6 : 1 ..... **60** lines/mm 1000 : 1 ..... **140** lines/mm

19.

#### **18. CHARACTERISTIC CURVES**

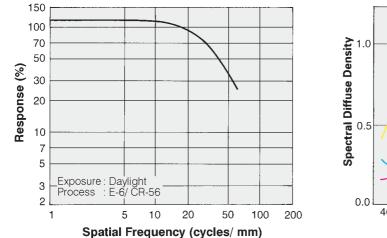


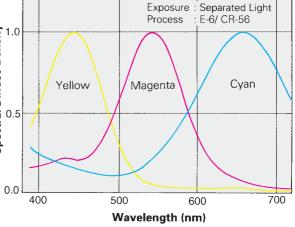
#### : E-6/ CR-56 : Fuji FAD-30S (Status A) Process Densitometry Density 1.0 above D-min 1.0 Sensitivity\* (log) 0.0 Green Red Blue Sensitive Sensitive Sensitive Layer Layer Layer -1.0 400 700 500 600

SPECTRAL SENSITIVITY CURVES

Wavelength (nm) \* Sensitivity equals the reciprocal of the exposure (J/cm<sup>2</sup>) required to produce a specified density.

#### 21. SPECTRAL DYE DENSITY CURVES





**NOTICE** The data herein published were derived from materials taken from general production runs. However, as Fujifilm is constantly upgrading the quality of its products, changes in specifications may occur without prior notice.

– 6 –